# ATLANTA — micro

## 2 to 18 GHz Slope Correcting Gain Block

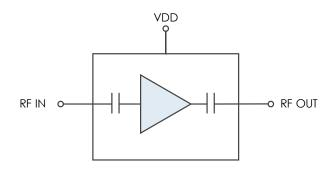
## **Description**

AM1110 is a wideband, cascadable amplifier servicing the 2 to 18 GHz frequency range. The device exhibits low gain at the lower frequencies ascending to moderate gain at the higher frequencies. The increasing gain across frequency makes the AM1110 an ideal solution to equalize gain/insertion loss across an RF system. Packaged in a 3mm QFN with internal  $50\Omega$  matching and drawing less than 220mW of power, the AM1110 is suited for low SWaP applications.

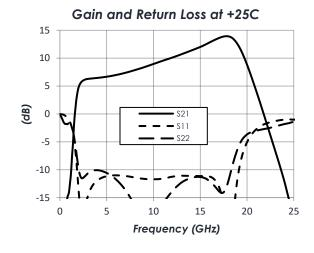
#### **Features**

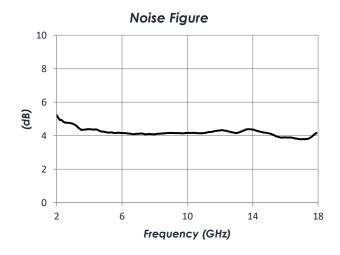
- 9 dB Gain Slope
- 5 dB Gain at 2 GHz
- 14 dB Gain at 18 GHz
- 4 dB Noise Figure
- +27 dBm OIP3
- +17 dBm P1dB
- +3.3V Operation
- 205 mW Power Consumption
- 3mm QFN
- -40C to +85C Operation

## **Functional Diagram**



#### **Characteristic Performance**





# AM1110 - Amplifier



# 2 to 18 GHz Slope Correcting Gain Block

## **Table of Contents**

Description1	DC Electrical Characteristics5
Features1	RF Performance5
Functional Diagram1	Typical Performance6
Characteristic Performance1	Typical Performance (continued)7
Revision History2	Typical Device Characteristics8
Pin Layout and Definitions3	Typical Application9
Specifications4	Evaluation PC Board10
Absolute Maximum Ratings4	Related Parts10
Handling Information4	Component Compliance Information 11
Recommended Operating Conditions4	

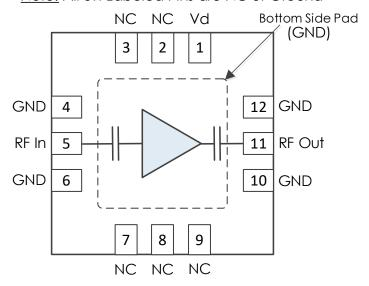
# **Revision History**

Date	<b>Revision Number</b>	Notes
April 13, 2021	1	Initial Release



# **Pin Layout and Definitions**

Note: All Un-Labeled Pins are NC or Ground



Pin Number	Pin Name	Pin Function
1	Vd	DC Power Input
2-3	NC	Not Connected
4	GND	Ground – Common
5	RF In	RF Input – 50 Ohms – DC Blocked
6	GND	Ground – Common
7-9	NC	Not Connected
10	GND	Ground – Common
11	RF Out	RF Output – 50 Ohms – DC Blocked
12	GND	Ground - Common

Note: NC pins may be grounded or left open



## **Specifications**

#### **Absolute Maximum Ratings**

	Minimum	Maximum
Supply Voltage	-0.3 V	+3.5 V
RF Input Power		+20 dBm
Operating Junction Temperature	-40 C	+150 C
Storage Temperature Range	-55 C	+150 C

**Note:** Any device operation beyond the Absolute Maximum Ratings may result in permanent damage to the device. The values listed in this table are extremes and do not imply functional operation of the device at these or any other conditions beyond what is listed under Recommended Operating Conditions. Any part subjected to conditions outside of what is recommended for an extended amount of time may suffer from reliability concerns.

#### **Handling Information**

	Minimum	Maximum
Storage Temperature Range (Recommended)	-50 C	+125 C
Moisture Sensitivity Level	MSL 3	



Atlanta Micro products are electrostatic sensitive. Follow safe handling practices to avoid damage

## **Recommended Operating Conditions**

	Minimum	Typical	Maximum
Supply Voltage	+3.0 V	+3.3 V	+3.5 V
Operating Case Temperature	-40 C		+85 C
Operating Junction Temperature	-40 C		+125 C

# AM1110 - Amplifier



# 2 to 18 GHz Slope Correcting Gain Block

#### **DC Electrical Characteristics**

(T = 25 °C unless otherwise specified)

Parameter	<b>Testing Conditions</b>	Minimum	Typical	Maximum
DC Supply Voltage	VD		+3.3 V	
DC Supply Current	VD = +3.3V	55 mA	59 mA	62 mA
Power Dissipated	VD = +3.3V	182 mW	195 mW	205 mW

#### **RF Performance**

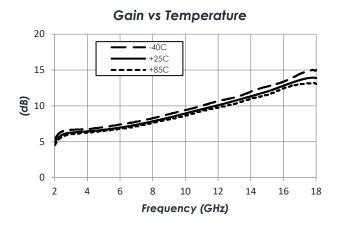
(T = 25 °C unless otherwise specified)

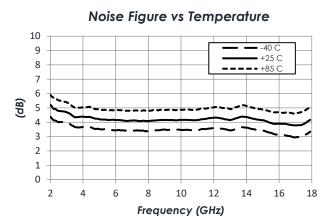
Parameter	<b>Testing Conditions</b>	Minimum	Typical	Maximum
Frequency Range		2 GHz		18 GHz
Gain	f = 2 GHz		4.8 dB	
	f = 10 GHz		8.9 dB	
	f = 18 GHz		13.9 dB	
Return Loss	f = 2 GHz		13.7 dB	
	f = 10 GHz		11.7 dB	
	f = 18 GHz		25.7 dB	
Output IP3	f = 10 GHz		27 dBm	
Output P1dB	f = 10 GHz		17 dBm	
Noise Figure	f = 10 GHz		4.1 dB	

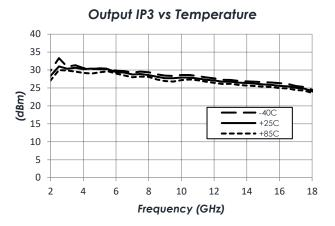


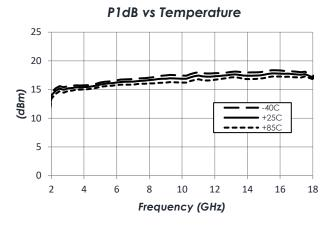
## **Typical Performance**

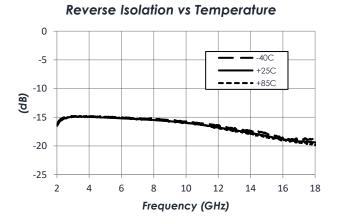
(VDD = +3.3V, T = 25°C unless otherwise specified)









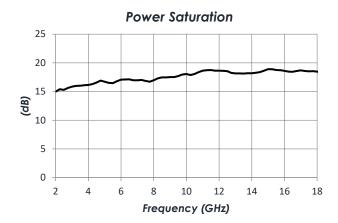


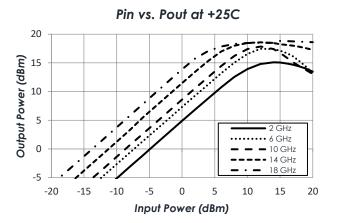
OIP3 Test Conditions: Two -15dBm tones at input with 10 MHz spacing.



## Typical Performance (continued)

(VDD = +3.3V, T = 25°C unless otherwise specified)





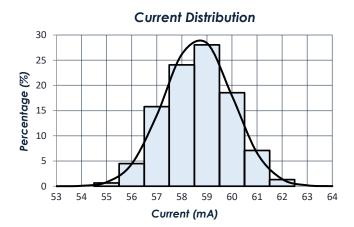
# AM1110 - Amplifier



# 2 to 18 GHz Slope Correcting Gain Block

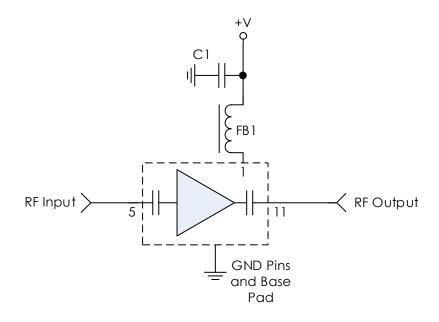
## **Typical Device Characteristics**

 $(VDD = +3.3V, T = 25^{\circ}C \text{ unless otherwise specified})$ 





# **Typical Application**



Note: NC pins may be grounded or left open

## Recommended Component List (or equivalent):

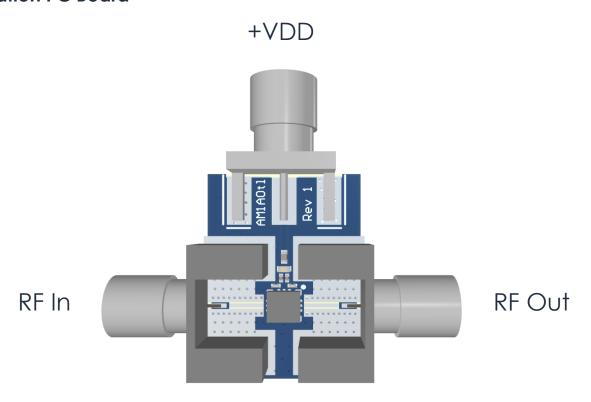
Part	Value	Part Number	Manufacturer
C1	0.1 uF	GRM155R71C104KA88	Murata
FB1	-	MMZ1005A222E	TDK

#### Notes:

1. C1 is required for proper operation of the AM1110.



## **Evaluation PC Board**



Note: Not all components shown may be installed.

## **Related Parts**

Part Number				Description
AM1053	5 GHz	to	20 GHz	Gain Block
AM1070	DC	to	18 GHz	Broadband Gain Block
AM1071	DC	to	18 GHz	Broadband Gain Block
AM1100	2 GHz	to	16.5 GHz	Low Noise Amplifier
AM1101	2 GHz	to	26.5 GHz	Bypassable Amplifier
AM1102	DC	to	22 GHz	Low Noise Amplifier



## **Component Compliance Information**

**RoHS:** Atlanta Micro, Inc. hereby certifies that all products comply with the EC Directive 2011/65/EC on the Restriction of Hazardous Substances, commonly known as EU-RoHS 6 and 10. All products supplied by Atlanta Micro shall be compliant with the European Directive 2011/65/EC based on the following substance list.

Substance List	Allowable Maximum Concentration
Lead (Pb)	<1000 PPM (0.1% by weight)
Mercury (Hg)	<1000 PPM (0.1% by weight)
Cadmium (Cd)	<75 PPM (0.0075% by weight)
Hexavalent Chromium (CrVI)	<1000 PPM (0.1% by weight)
Polybrominated Biphenyls (PBB)	<1000 PPM (0.1% by weight)
Polybrominated Diphenyl ethers (PBDE)	<1000 PPM (0.1% by weight)
Decabromodiphenyl Deca BDE	<1000 PPM (0.1% by weight)
Bis (2-ethylheyl) Phthalate (DEHP)	<1000 PPM (0.1% by weight)
Butyl Benzyl Phthalate (BBP)	<1000 PPM (0.1% by weight)
Dibutyl Phthalate (DBP)	<1000 PPM (0.1% by weight)
Diisobutyl Phthalate (DIBP)	<1000 PPM (0.1% by weight)

**REACH:** Atlanta Micro, Inc. neither uses nor intentionally adds any of the substances considered to be a Substance of Very High Concern (SVHC) as defined by the EU Regulation (EC) No. 1907-2006 on Registration, Evaluation, Authorization, and Restriction of Chemicals (REACH).

**Conflict Materials:** Atlanta Micro does not knowingly use materials that are sourced from the Democratic Republic of Congo (DRC) or any other known conflict regions. Atlanta Micro's supply chain is comprised of sources that are both environmentally and socially responsible. We periodically review this requirement with our vendors to ensure continued compliance.

Atlanta Micro takes its responsibility as a global partner seriously and will use due diligence within our supply chain to ensure all standards are met to the best of our knowledge.