AM3189 - Filter

9 GHz to 10 GHz Bandpass Filter

Description

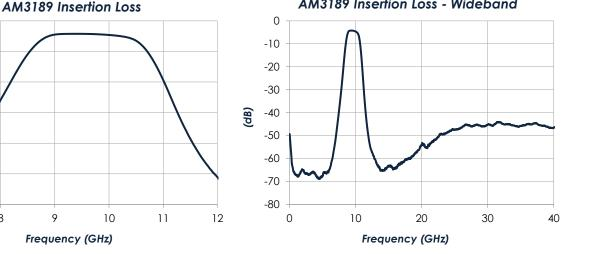
AM3189 is a passive bandpass filter implemented on chip that provides low loss and high rejection in a small 4 mm package. With a center frequency of 9.5 GHz and a bandwidth of 1 GHz, AM3189 is useful as an IF filter in any RF system for image, LO, and spur rejection. AM3189 is AC coupled and matched to 50 ohms while operating over the -40C to +100C temperature range.

Functional Diagram



8

To obtain price, delivery, or to place an order contact sales@atlantamicro.com Atlanta Micro Inc., 3720 Davinci Ct, Suite 400, Peachtree Corners, GA 30092 • Phone: (470) 253-7640 • www.atlantamicro.com







Features

0

-10

-20

-40

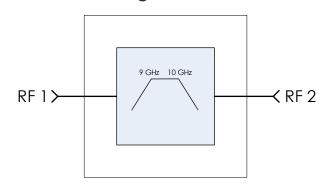
-50

-60

7

(gp) -30

- 9.5 GHz Center Frequency •
- 1 GHz Bandwidth •
- 0.3 dB Passband Flatness Typical •
- >40 dB Stopband Rejection
- 0.5 W Power Handling
- 4mm QFN Package •
- -40C to +100C Operation



AM3189 Insertion Loss - Wideband

AM3189 - Filter

9 GHz to 10 GHz Bandpass Filter



Table of Contents

Description1	
Features1	
Functional Diagram1	
Characteristic Performance1	
Revision History	2
Pin Layout and Definitions	3
Specifications	ł
Absolute Maximum Ratings	1
Handling Information	1

Recommended Operating Conditions 4
RF Performance4
Typical Performance5
Typical Application3
Evaluation PC Board 6
Evaluation PC Board6Part Ordering Details6

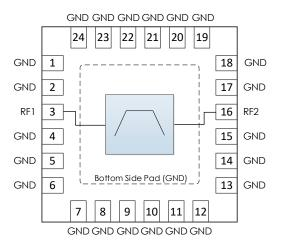
Revision History

Date	Revision Number	Notes
June 22, 2021	1	Initial release

9 GHz to 10 GHz Bandpass Filter

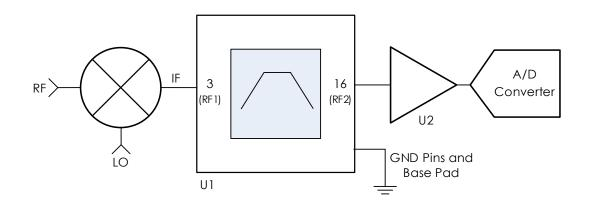


Pin Layout and Definitions



Pin Number	Pin Name	Pin Function
1-2	GND	Ground - Common
3	RF1	RF Port 1 – 50 ohms, AC coupled
4 – 15	GND	Ground – Common
16	RF2	RF Port 2 – 50 ohms, AC coupled
17 – 24	GND	Ground – Common

Typical Application



Recommended Component List (or equivalent):

Part	Value	Part Number	Manufacturer
U1		AM3189	Atlanta Micro
U2		AM1082	Atlanta Micro

AM3189 – Filter

9 GHz to 10 GHz Bandpass Filter



Specifications

Absolute Maximum Ratings

	Minimum	Maximum
RF Input Power		+27 dBm
Operating Junction Temperature	-40 C	+150 C
Storage Temperature Range	-55 C	+150 C

Note: Any device operation beyond the Absolute Maximum Ratings may result in permanent damage to the device. The values listed in this table are extremes and do not imply functional operation of the device at these or any other conditions beyond what is listed under Recommended Operating Conditions. Any part subjected to conditions outside of what is recommended for an extended amount of time may suffer from reliability concerns.

Handling Information

	Minimum	Maximum
Storage Temperature Range (Recommended)	-50 C	+125 C
Moisture Sensitivity Level	MSL 1	



Atlanta Micro products are electrostatic sensitive.

Follow safe handling practices to avoid damage

Recommended Operating Conditions

	Minimum	Typical	Maximum
Operating Case Temperature	-40 C		+100 C
Operating Junction Temperature	-40 C		+125 C

RF Performance

(T = 25 °C unless otherwise specified)

Parameter	Testing Conditions	Minimum	Typical	Maximum
Passband Range		9 GHz		10 GHz
Bandwidth			1 GHz	
Passband Flatness			0.2 dB	
Stopband Rejection		35 dB		
Insertion Loss	f = 9.0 GHz		4.5 dB	
	f = 9.5 GHz		4.2 dB	
	f = 10.0 GHz		4.6 dB	
Return Loss	f = 9.0 GHz		23 dB	
	f = 9.5 GHz		20 dB	
	f = 10.0 GHz		17 dB	

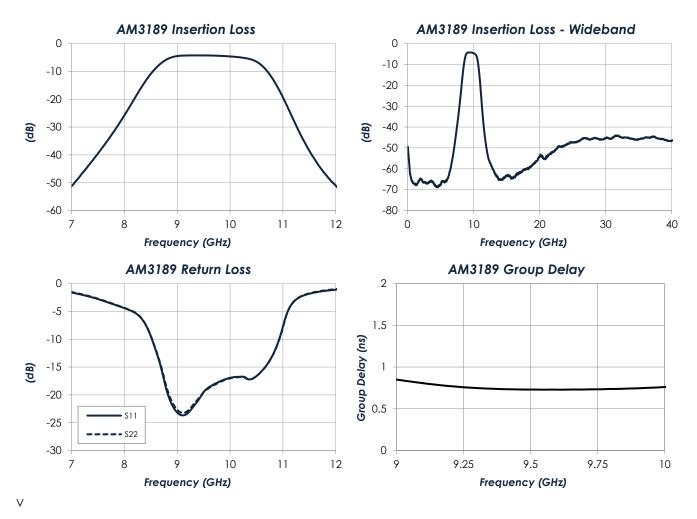
AM3189 – Filter

9 GHz to 10 GHz Bandpass Filter



Typical Performance

(T = 25 °C unless otherwise specified. Refer to s-parameters available for download on Atlanta Micro website for more information)

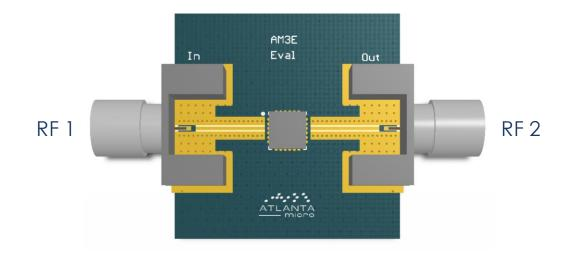


AM3189 - Filter

9 GHz to 10 GHz Bandpass Filter



Evaluation PC Board



Part Ordering Details

Description	Part Number
4mm x 4mm x 0.9mm QFN package	AM3189
AM3189 with Connectorized Evaluation Board	AM3189 Eval

Related Parts

Part Number				Description
AM1082	5 GHz	to	17 GHz	Amplifier
AM3056	750 MHz	to	1250 MHz	Bandpass Filter
AM3055	1.5 GHz	to	2.5 GHz	Bandpass Filter
AM3188	2.5 GHz	to	3.5 GHz	Bandpass Filter
AM3187	3.25 GHz	to	4.25 GHz	Bandpass Filter
AM3134	2 GHz	to	4.5 GHz	Dual Analog Tunable Bandpass
AM3104	2.5 GHz	to	6.5 GHz	Digitally Tunable Bandpass
AM3045	3 GHz	to	6 GHz	Digitally Tunable Bandpass



9 GHz to 10 GHz Bandpass Filter

Component Compliance Information

RoHS: Atlanta Micro, Inc. hereby certifies that all products comply with the EC Directive 2011/65/EC on the Restriction of Hazardous Substances, commonly known as EU-RoHS 6 and 10. All products supplied by Atlanta Micro shall be compliant with the European Directive 2011/65/EC based on the following substance list.

Substance List	Allowable Maximum Concentration
Lead (Pb)	<1000 PPM (0.1% by weight)
Mercury (Hg)	<1000 PPM (0.1% by weight)
Cadmium (Cd)	<75 PPM (0.0075% by weight)
Hexavalent Chromium (CrVI)	<1000 PPM (0.1% by weight)
Polybrominated Biphenyls (PBB)	<1000 PPM (0.1% by weight)
Polybrominated Diphenyl ethers (PBDE)	<1000 PPM (0.1% by weight)
Decabromodiphenyl Deca BDE	<1000 PPM (0.1% by weight)
Bis (2-ethylheyl) Phthalate (DEHP)	<1000 PPM (0.1% by weight)
Butyl Benzyl Phthalate (BBP)	<1000 PPM (0.1% by weight)
Dibutyl Phthalate (DBP)	<1000 PPM (0.1% by weight)
Diisobutyl Phthalate (DIBP)	<1000 PPM (0.1% by weight)

REACH: Atlanta Micro, Inc. neither uses nor intentionally adds any of the substances considered to be a Substance of Very High Concern (SVHC) as defined by the EU Regulation (EC) No. 1907-2006 on Registration, Evaluation, Authorization, and Restriction of Chemicals (REACH).

Conflict Materials: Atlanta Micro does not knowingly use materials that are sourced from the Democratic Republic of Congo (DRC) or any other known conflict regions. Atlanta Micro's supply chain is comprised of sources that are both environmentally and socially responsible. We periodically review this requirement with our vendors to ensure continued compliance.

Atlanta Micro takes its responsibility as a global partner seriously and will use due diligence within our supply chain to ensure all standards are met to the best of our knowledge.